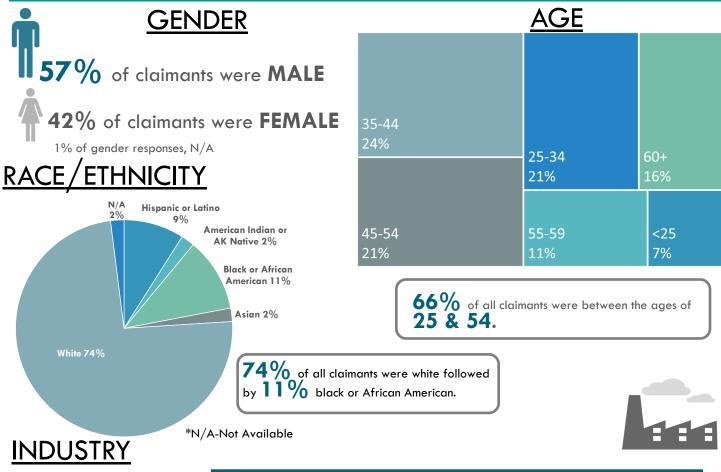
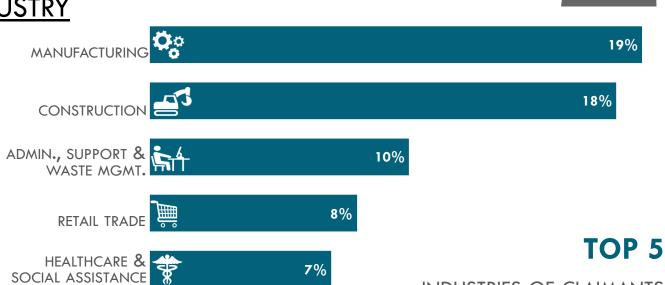
PROFILE OF IOWA'S UNEMPLOYMENT BENEFIT RECIPIENTS NOVEMBER 2022

INDUSTRIES OF CLAIMANTS

The characteristics data used in this report is based on claimants who filed a regular UI continued weeks claim during the week including the 19th of the month. This data is prone to seasonality.





OCCUPATIONAL CATEGORIES OF CLAIMANTS

OCCUPATION



CHANGE

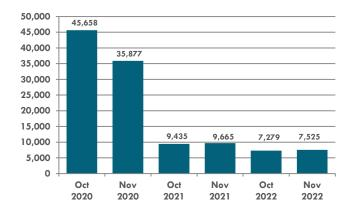
Age	Nov-22	Oct-22		Nov-21	
<25	426	105	32.7%	-273	-39.1%
25-34	1,324	94	7.6%	-720	-35.2%
35-44	1,505	134	9.8%	-655	-30.3%
45-54	1,331	67	5.3%	-655	-33.0%
55-59	649	31	5.0%	-355	-35.4%
60+	971	113	13.2%	-502	-34.1%
INA	0	0	0.0%	0	0.0%

Gender	Nov-22	Oct-22		Nov-21		
Male	3,558	533	17.6%	-1,863	-34.4%	
Female	2,583	-4	-0.2%	-1,223	-32.1%	
INA	68	17	33.3%	-71	-51.1%	

Industry	y Nov-22 Oct-22		-22	Nov-21		
Manufacturing	1,218	-205	-14.4%	-831	-40.6%	
Construction	1,140	433	61.2%	-705	-38.2%	
Admin. Support & Waste Mgmt.	611	173	39.5%	-189	-23.6%	
Retail Trade	482	-3	-0.6%	-205	-29.8%	
Healthcare & Social Assistance	431	-33	-7.1%	-324	-42.9%	

Occupation	Nov-22	Oct-22		Nov-21	
Production	979	-155	-13.7%	-649	-39.9%
Construction & Extraction	943	347	58.2%	-538	-36.3%
Office & Administrative Support	716	-32	-4.3%	-284	-28.4%
Management	652	50	8.3%	-237	-26.7%
Transportation & Material Moving	533	37	7.5%	-317	-37.3%

NUMBER OF UI RECIPIENTS



- Recipients represent the number of persons receiving at least one UI benefit payment during the month.
- The number of UI recipients for November 2022 (7,525) increased by 246 from the recipient number in October 2022 (7,279) and decreased by 2,140 when compared to November 2021, (9,665). There were seasonal layoffs in construction and manufacturing.

DURATION OF UI BENEFITS



- The maximum duration of UI benefits for most UI claimants is 16 weeks. Duration measures the 12 month average of regular UI benefits only.
- The duration of benefits was 10.8 weeks for November 2022, a decrease from the previous month, October 2022 (10.9 weeks) and a decrease from November 2021 when the duration of benefits was 13.9 weeks.

Source: Iowa Unemployment Insurance Statistics. Note: The UI system was primarily designed to serve people who lost their last job. These characteristics do not necessarily reflect job leavers, new entrants, reentrants, and benefit exhaustees. Only regular UI claims are represented here. Typically about 30% to 40% of unemployed persons are receiving UI benefits in Iowa. This may be higher during recessions.

^{*}INA-Information Not Provided