PROFILE OF IOWA'S UNEMPLOYMENT **BENEFIT RECIPIENTS**

SEPTEMBER 2022

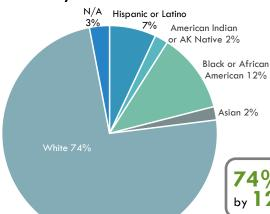
regular UI continued weeks claim during the week including the 19th of the month. This data is prone to seasonality.

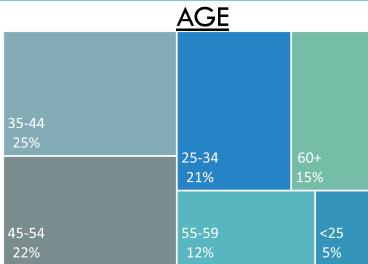




1% of gender responses, N/A

RACE/ETHNICITY





68% of all claimants were between the ages of 25 & 54.

74% of all claimants were white followed by 12% black or African American.

*N/A-Not Available **INDUSTRY**





HEALTHCARE & SOCIAL ASSISTANCE 8%

> 8% RETAIL TRADE

TOP 5

24%

OCCUPATIONAL CATEGORIES OF CLAIMANTS

OCCUPATION



CHANGE

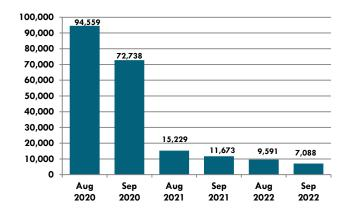
Age	Sep-22	Aug-22		Sep-	21
<25	293	-46	-13.6%	-315	-51.8%
25-34	1,152	-185	-13.8%	-800	-41.0%
35-44	1,368	-208	-13.2%	-946	-40.9%
45-54	1,230	-240	-16.3%	-658	-34.9%
55-59	635	-160	-20.1%	-406	-39.0%
60+	840	-572	-40.5%	-681	-44.8%
INA	0	0	0.0%	0	0.0%

Gender	Sep-22	Αυ	g-22	Sep-21		
Male	2,846	-227	-7.4%	-1,770	-38.3%	
Female	2,608	-1,182	-31.2%	-1,938	-42.6%	
INTA		2	2.00/	00	/0.50/	

Industry	Sep-22	Aug-22		Sep-21	
Manufacturing	1,312	99	8.2%	-775	-37.1%
Construction	683	46	7.2%	-654	-59.1%
Retail Trade	452	-42	-8.5%	-147	-17.7%
Healthcare & Social Assistance	448	-246	-35.4%	-491	-52.3%
Admin. Support & Waste Mgmt.	446	-107	-19.3%	-330	-42.5%

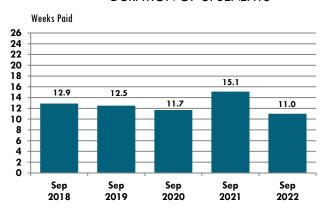
Occupation	Sep-22	Aug-22		Sep-21	
Production	1,091	60	5.8%	-610	-35.9%
Office and Administrative Support	<i>7</i> 51	-104	-12.2%	-467	-38.3%
Management	619	-89	-12.6%	-301	-32.7%
Construction & Extraction	518	26	5.3%	-338	-39.5%
Transportation & Material Moving	511	-429	-45.6%	-246	-32.5%

NUMBER OF UI RECIPIENTS



- Recipients represent the number of persons receiving at least one UI benefit payment during the month.
- The number of UI recipients for September 2022
 (7,088) decreased by 2,503 from the recipient
 number in August 2022 (9,591) and decreased by
 4,585 when compared to September 2021, (11,673).
 There were temporary layoffs in manufacturing.

DURATION OF UI BENEFITS



- The maximum duration of UI benefits for most UI claimants is 16 weeks. Duration measures the 12 month average of regular UI benefits only.
- The duration of benefits was 11 weeks for September 2022, a decrease from the previous month, August 2022 (11.2 weeks) and a decrease from September 2021 when the duration of benefits was 15.1 weeks.

Source: Iowa Unemployment Insurance Statistics. Note: The UI system was primarily designed to serve people who lost their last job. These characteristics do not necessarily reflect job leavers, new entrants, reentrants, and benefit exhaustees. Only regular UI claims are represented here. Typically about 38% to 40% of unemployed persons are receiving UI benefits in Iowa. This may be higher during recessions.

^{*}INA-Information Not Provided