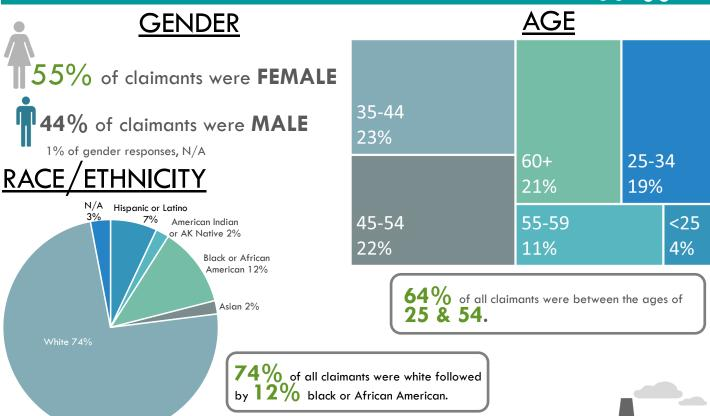
# PROFILE OF IOWA'S UNEMPLOYMENT **BENEFIT RECIPIENTS**

**AUGUST 2022** 



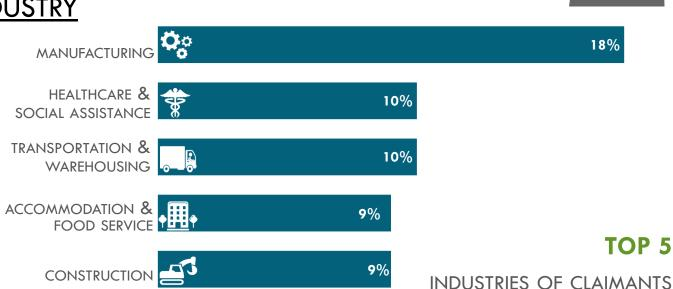
The characteristics data used in this report is based on claimants who filed a regular UI continued weeks claim during the week including the 19th of the month. This data is prone to seasonality.

\*N/A-Not Available



**INDUSTRY** 

TOP 5



### OCCUPATIONAL CATEGORIES OF CLAIMANTS

## **OCCUPATION**



## **CHANGE**

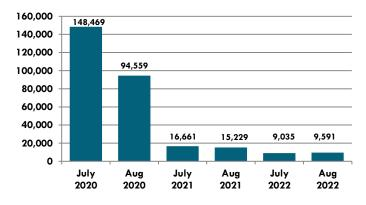
Age	Aug-22	Jul-22		Aug-21		
<25	339	-49	-12.6%	-533	-61.1%	
25-34	1,337	-47	-3.4%	-1,397	-51.1%	
35-44	1,576	-149	-8.6%	-1,647	-51.1%	
45-54	1,470	-1 <i>57</i>	-9.6%	-1,348	-47.8%	
55-59	795	-6	-0.7%	-739	-48.2%	
60+	1,412	-94	-6.2%	-1,145	-44.8%	
INA	0	0	0.0%	0	0.0%	

Gender	Aug-22	Ju	l-22	Aug-21		
Female	3,790	-263	-6.5%	-2,436	-39.1%	
Male	3,073	-220	-6.7%	-4,189	-57.7%	
INA	66	-19	-22.4%	-184	-73.6%	

Industry	Aug-22 Jul-22		-22	Aug-21		
Manufacturing	1,213	32	2.7%	-1,235	-50.4%	
Healthcare & Social Assistance	694	-112	-13.9%	-886	-56.9%	
Transportation & Warehousing	672	-19	-2.7%	-313	-31.1%	
Construction	637	-127	-16.6%	-590	-48.1%	
Accommodation & Food Services	595	-155	-20,7%	-719	-54.7%	

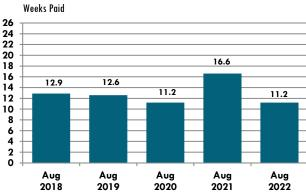
Occupation	Aug-22	Jul-22		Aug-21	
Production	1,031	-1	-0.1%	-950	-48.0%
Transportation & Material Moving	940	-54	-5.4%	-579	-38.1%
Office and Administrative Support	855	-7	-0.8%	-875	-50.6%
Management	708	-33	-4.5%	-595	-45.7%
Food Prep. & Serving Related	514	-131	-20.3%	-597	-53.7%

#### NUMBER OF UI RECIPIENTS



- Recipients represent the number of persons receiving at least one UI benefit payment during the month.
- The number of UI recipients for August 2022 (9,591) increased by 556 from the recipient number in July 2022 (9,035) and decreased by 5,638 when compared to August 2021, (15,229). There were temporary layoffs in manufacturing.

#### DURATION OF UI BENEFITS



- The maximum duration of UI benefits for most UI claimants is 16 weeks. Duration measures the 12 month average of regular UI benefits only.
- The duration of benefits was 11.2 weeks for August 2022, a decrease from the previous month, July 2022 (11.5 weeks) and a decrease from August 2021 when the duration of benefits was 16.6 weeks.

Source: lowa Unemployment Insurance Statistics. Note: The UI system was primarily designed to serve people who lost their last job. These characteristics do not necessarily reflect job leavers, new entrants, reentrants, and benefit exhaustees. Only regular UI claims are represented here. Typically about 38% to 40% of unemployed persons are receiving UI benefits in Iowa. This may be higher during recessions.

<sup>\*</sup>INA-Information Not Provided