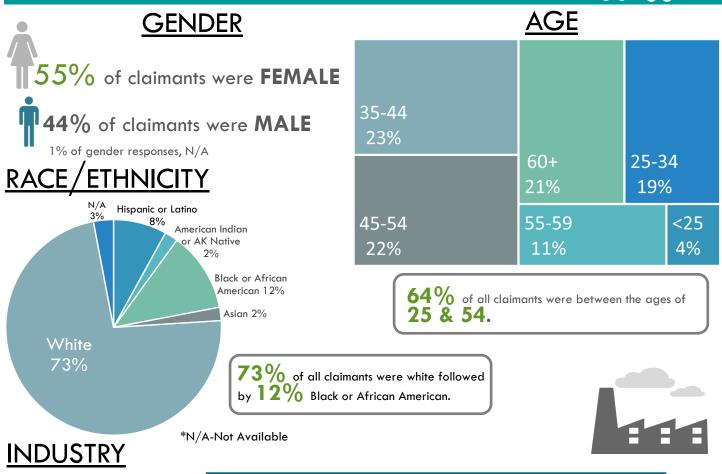
PROFILE OF IOWA'S UNEMPLOYMENT BENEFIT RECIPIENTS

JULY 2022

The characteristics data used in this report is based on claimants who filed a regular UI continued weeks claim during the week including the 19th of the month. This data is prone to seasonally.



HEALTHCARE & SOCIAL ASSISTANCE

ACCOMMODATION & TOOD SERVICE

CONSTRUCTION

MANUFACTURING

11%

10%

TRANSPORTATION & WAREHOUSING

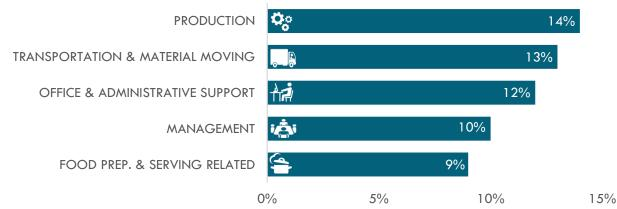


TOP 5

16%

OCCUPATIONAL CATEGORIES OF CLAIMANTS

OCCUPATION



CHANGE

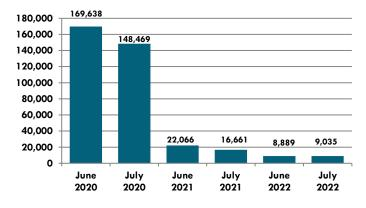
Age	Jul-22	Jun-22		Jul-21		
<25	388	77	24.8%	-619	-61.5%	
25-34	1,384	130	10.4%	-1,880	-57.6%	
35-44	1,725	91	5.6%	-2,030	-54.1%	
45-54	1,627	201	14.1%	-1,674	-50.7%	
55-59	801	33	4.3%	-997	-55.5%	
60+	1,506	56	3.9%	-1,518	-50.2%	
INA	0	0	0.0%	0	0.0%	

Industry	Jul-22	Jun-22		Jul-21	
Manufacturing	1,181	110	10.3%	-1,648	-58.3%
Healthcare & Social Assistance	806	96	13.5%	-1,067	-58.3%
Construction	764	-123	-13.9%	-600	-42.7%
Accommodation & Food Services	750	25	3.4%	-1,089	-59.2%
Transportation & Warehousing	691	59	9.3%	-404	-36.9%

Gender	Jul-22	Ju	n-22	Jul-21		
Female	4,053	463	12.9%	-4,451	-52.3%	
Male	3,293	118	3.7%	-4,051	-55.2%	
INA	85	7	9.0%	-216	-71.8%	

Occupation	Jul-22	Jun-22		Jul-21	
Production	1,032	115	12.5%	-1,206	-53.9%
Transportation & Material Moving	994	76	8.3%	-744	-42.8%
Office and Administrative Support	862	120	16.2%	-1,066	-55.3%
Management	741	352	90.5%	-813	-52.3%
Food Prep. & Serving Related	645	13	2.1%	-911	-58.5%

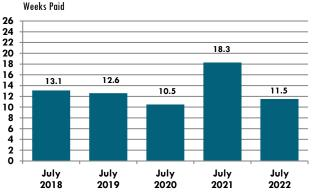
NUMBER OF UI RECIPIENTS



Recipients represent the number of persons receiving at least one UI benefit payment during the month.

The number of UI recipients for July 2022 (9,035) increased by 146 from the recipient number in June 2022 (9,889) and decreased by 7,626 when compared to July 2021, (16,661). Manufacturing saw an uptick in claims with temporary layoffs during holiday week (July 4th) and other temporary layoffs.

DURATION OF UI BENEFITS



- The maximum duration of UI benefits for most UI claimants is 16 weeks. Duration measures the 12 month average of regular UI benefits only.
- The duration of benefits was 11.5 weeks for July 2022, a decrease from the previous month, June 2022 (11.8 weeks) and a decrease from June 2021 when the duration of benefits was 18.3 weeks.

Source: Iowa Unemployment Insurance Statistics. Note: The UI system was primarily designed to serve people who lost their last job. These characteristics do not necessarily reflect job leavers, new entrants, reentrants, and benefit exhaustees. Only regular UI claims are represented here. Typically about 38% to 40% of unemployed persons are receiving UI benefits in Iowa. This may be higher during recessions.