PROFILE OF IOWA'S UNEMPLOYMENT **BENEFIT RECIPIENTS**

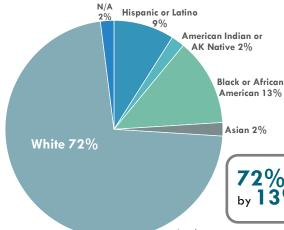
June 2023

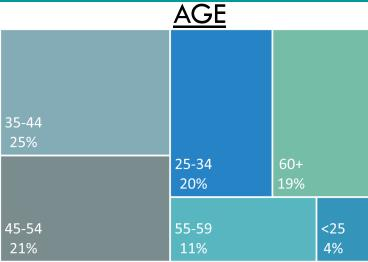
The characteristics data used in this report is based on claimants who filed a regular UI continued weeks claim during the week including the 19th of the month. This data is prone to seasonality.





RACE/ETHNICITY





66% of all claimants were between the ages of 25 & 54.

72% of all claimants were White followed by 13% Black or African American.

*N/A-Not Available



INDUSTRY







CONSTRUCTION

TOP 5

Jun-22

OCCUPATIONAL CATEGORIES OF CLAIMANTS

OCCUPATION



Industry

CHANGE

Age	Jun-23	May-23		Jun-22		
<25	342	8	2.4%	31	10.0%	
25-34	1,485	164	12.4%	231	18.4%	
35-44	1,819	183	11.2%	185	11.3%	
45-54	1,571	156	11.0%	145	10.2%	
55-59	780	97	14.2%	12	1.6%	
60+	1,394	346	33.0%	-56	-3.9%	
INA	0	0	0.0%	0	0.0%	

O	Occupation	l 22	May 22		love	l 22	
/			immi	maj - 라틴스	534		
6	Construction	527	-276	-34.4%	-360	-40.6%	
6	Accommodation Food Services	744	391	110.8%	19	2.6%	
	Healthcare & Social Assistance	758	258	51.6%	48	6.8%	
6	Transportation & Warehousing	766	471	159.7%	134	21.2%	
6	Manufacturing	1,492	-317	-17.5%	421	39.3%	

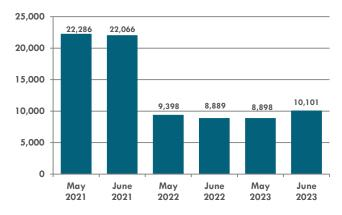
May-23

Jun-23

Gender	Jun-23	May-23		Jun-22		
Female	3,284	1,081	36.7%	435	12.1%	
Male	4,025	-125	-3.7%	109	3.4%	
INA	82	-2	-2.4%	4	5.1%	

Occupation	Jun-23	May-23		Jun-22	
Production	1,308	-155	-10.6%	391	42.6%
Office & Administrative Support	921	11	1.2%	179	24.1%
Transportation & Material Moving	909	297	48.5%	-9	-1.0%
Management	714	57	8.7%	60	9.2%
Food Prep & Serving Related					
Services	642	358	126.1%	10	1.6%

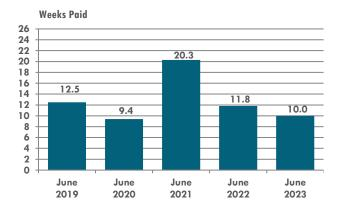
NUMBER OF UI RECIPIENTS



Recipients represent the number of persons receiving at least one UI benefit payment during the month.

The number of UI recipients for June 2023 (10,101) increased by 1,203 from the recipient number in May 2023 (8,898) and increased by 1,212 when compared to June 2022, (8,889). There were temporary layoffs in Manufacturing and layoffs in Transportation and Trade and Retail Trade.

DURATION OF UI BENEFITS



- The maximum duration of UI benefits for most UI claimants is 16 weeks, (26 weeks maximum for plant closing). Duration measures the 12 month average of regular UI benefits only.
- The duration of benefits for June 2023 is 10.0 weeks, a decrease from May 2023 (10.1 weeks). The duration of benefits was 11.8 in June 2022.

Source: lowa Unemployment Insurance Statistics. Note: The UI system was primarily designed to serve people who lost their last job. These characteristics do not necessarily reflect job leavers, new entrants, reentrants, and benefit exhaustees. Only regular UI claims are represented here. Typically about 30% to 40% of unemployed persons are receiving UI benefits in Iowa. This may be higher during recessions.

^{*}INA-Information Not Provided